

3730 S. Susan Street
SANTA ANA, CALIFORNIA

CBRE

Property

Highlights



 \pm 1,490 to \pm 3,393 SF SF Available

Building Top Signage

Extensive Glassline

4:1,000 Parking Ratio


On-Site Cafe


Excellent Freeway Access - Close Proximity to the 405, 55 & 73 Freeways


Short Drive to South Coast Plaza and SOCO

Premier Greater Airport Area Location, minutes from John Wayne Airport

Available Now!



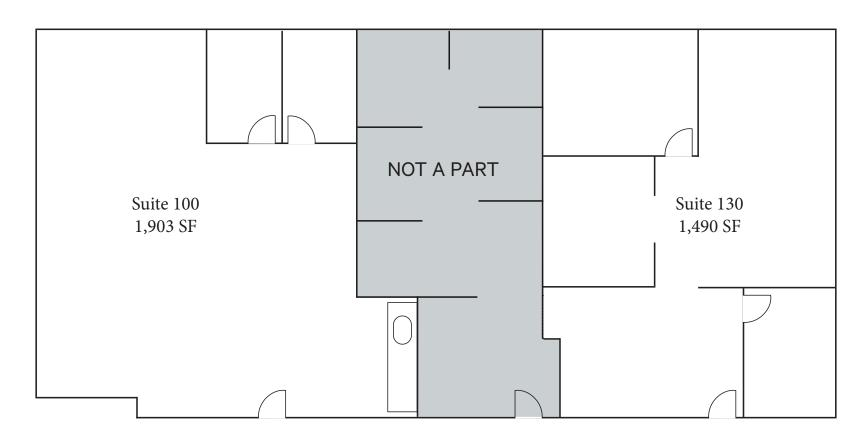




Floor Plan

Suites 100 & 130

TOTAL SF: ±3,393 SF



3730 S. Susan Street SANTA ANA, CALIFORNIA



Contact Us:

Keith Black
LIC 01266477
+1 949 725 8633
KEITH.BLACK@CBRE.COM

Jonathan Carr
LIC 02217785
+1 949 725 8418
JONATHAN.CARR@CBRE.COM

CBRE

© 2025 CBRE, Inc. All rights reserved. This information has been obtained from sources believed reliable, but has not been verified for accuracy or completeness. You should conduct a careful, independent investigation of the property and verify all information. Any reliance on this information is solely at your own risk. CBRE and the CBRE logo are service marks of CBRE, Inc. All other marks displayed on this document are the property of their respective owners, and the use of such logos does not imply any affiliation with or endorsement of CBRE. Photos herein are the property of their respective owners. Use of these images without the express written consent of the owner is prohibited.